





# Konftel 300 solutions

The Konftel 300 is a plug-and-play conference phone but with the addition of external equipment it can be used in very large applications also. In the illustrations below we demonstrate some solutions as to how the Konftel 300 can be a component of your communications system.

# CONNECTIVITY

The Konftel 300 can be connected in three different ways, analogue, USB for VoIP and mobile. The Line mode selector helps you to easily switch and combine the different connectivities.



The most common way for conference phone communication.



Mobile phones are connected via an optional cable.



**USB**Make VoIP calls with 7 kHz wideband voice transmission.



LINE MODE

#### Switch and combine lines

The line selection mode allows you to easily combine and switch between different connectivities

## **SMALL CONFERENCE ROOM**



**EASY. PLUG AND PLAY** 



The room can be larger but the microphones pick-up area is up to  $30 \text{ m}^2/300 \text{ sq ft}$ .



**Placement.**Place the Konftel 300 in the middle of the table.



**Equipment from Konftel:** Konftel 300, item no.: 900102059.

If you want to use a mobile phone you need the optional Mobile phone connection cable.

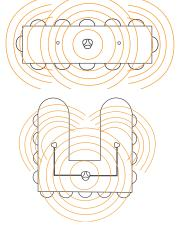
# **MEDIUM SIZED CONFERENCE ROOM**



**EASY. PLUG AND PLAY** 



Expansion microphones effectively double the voice pickup range. Together, the microphones ensure optimal voice pickup in meeting rooms.



#### **Placement**

Place the expansion microphones on each side of the Konftel 300.



#### **Equipment from Konftel:**

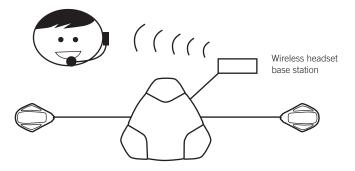
Konftel 300, item no.: 900102059. Expansion microphones, item no.: 900102080.

If you want to use a mobile phone you need the optional Mobile phone connection cable

# REQUIRES SOME KNOWLEDGE OF HEADSET INSTALLATION



When a wireless headset is connected the microphones from the Konftel 300 and the wireless headset will work simultanesly and transmit the call to other participants in the phone conference.



#### Equipment from Konftel:

Konftel 300, item no.: 910101059. Expansion microphones, item no.: 900102080. Software upgrade, item no.: 900102082.

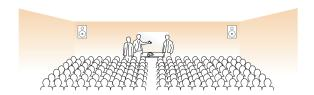
### External equipment other:

Wireless headset

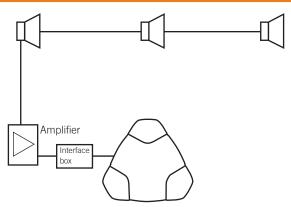
#### **AUDITORIUM**



# REQUIRES SOME KNOWLEDGE OF INSTALLED SYSTEMS



The Konftel 300 can be connected to external loudspeakers or a PA system for more powerful audio effect.



#### **Equipment from Konftel:**

Konftel 300, item no.: 910101059.

Software upgrade and Interfacebox, item no.: 900102087.

# External equipment:

Amplifier


External loudspeakers

#### LARGE MEETINGS

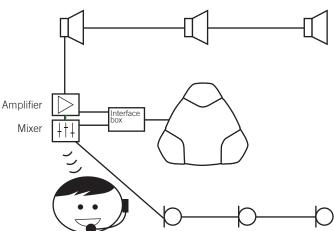




# REQUIRES KNOWLEDGE OF INSTALLED SYSTEMS



The Konftel 300 can be connected to a PA system with external loudspeakers and microphones for use in larger situations.



# Equipment from Konftel:

Konftel 300, item no.: 910101059.

Software upgrade and Interfacebox, item no.: 900102087.

### External equipment:

Mixer

Amplifier

External loudspeakers

External microphones

External wireless headset or microphone



Head office in Sweden: Konftel AB, Box 268, SE-901 06 Umeå, Sweden Phone: +46 90 70 64 89, Fax: +46 90 13 14 35, E-mail: info@konftel.com, www.konftel.com